6

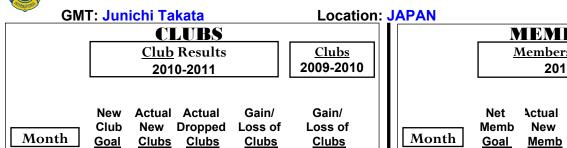
-2

-6

Goal

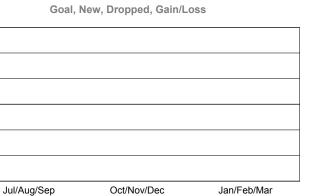
Actual

2010-2011 GMT Reports for District (or Undistricted) District 335 D



Month	New Club <u>Goal</u>		Actual Dropped <u>Clubs</u>	Gain/ Loss of <u>Clubs</u>	Gain/ Loss of <u>Clubs</u>
Jul/Aug/Sep	0	0	0	0	0
Oct/Nov/Dec	0	0	0	0	0
Jan/Feb/Mar	0	0	0	0	0
Totals	0	0	0	0	0


Club Results 2010-2011



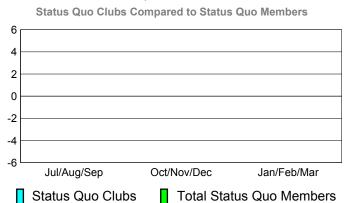
Dropped

Gain Loss

Comparison of Club Gain/Loss

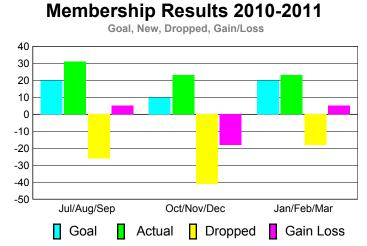


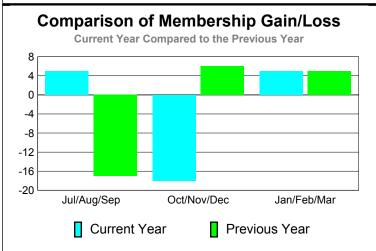
YTD Status Quo Clubs 2010-2011



GMT CA: 5

	<u></u>	201	2009-2010		
Month	Net Memb <u>Goal</u>	Actual New <u>Memb</u>	Actual Dropped <u>Memb</u>	Gain/ Loss of <u>Memb</u>	Gain/ Loss of <u>Memb</u>
Jul/Aug/Sep	20	31	-26	5	-17
Oct/Nov/Dec	10	23	-41	-18	6
Jan/Feb/Mar	20	23	-18	5	5
Totals	50	77	-85	-8	-6





Gender Comparison 2010-2011

